INTERNAL QUALITY ASSURANCE CELL (IQAC)

Annual Quality Assurance Report (AQAR) 2014-15



Government post Graduate college Berinag, Uttarakhand

Submitted to

NATIONAL ASSESSMENT AND ACCREDITATION COUNCIL

Bengaluru - 560 072

P.O. Berinag 1.2 Address Line 1 Berinag Address Line 2 **District- Pithoragarh** City/Town Uttarakhand State 262531 Pin Code pgcollegeberinag@gmail.com Institution e-mail address 05964-244641 Contact Nos. Dr. D.K. Pande Name of the Head of the Institution: Tel. No. with STD Code: 05694-244641 9719413050 Mobile: Dr. J.N. Pant Name of the IQAC Co-ordinator: Mobile: 9411347657

Govt. P.G.College Berinag

I. Details of the Institution

1.1 Name of the Institution

IQAC e-mail address:

pgcollegeberinag@gmail.com

1.3 NAAC Track ID (For ex. MHCOGN 18879)

UACOGN11735

EC/33/305 dated 16-9-2004

- 1.4 NAAC Executive Committee No. & Date: (For Example EC/32/A&A/143 dated 3-5-2004. This EC no. is available in the right corner- bottom of your institution's Accreditation Certificate)
- 1.5 Website address:

www.gpgcberinag.org

Web-link of the AQAR:

gpgcbering.org/AQAR2014-15.doc

For ex. http://www.ladykeanecollege.edu.in/AQAR2012-13.doc

1.6 Accreditation Details

S1 No	Cuala	Crada	CGPA	Year of	Validity	
Sl. No.	Cycle	Grade		COFA	Glade COFA	Accreditation
1	1 st Cycle	B+		2004	2009	
2	2 nd Cycle					
3	3 rd Cycle					
4	4 th Cycle					

1.7 Date of Establishment of IQAC :

DD/MM/YYYY

09/07/2014

1.8 AQAR for the year (for example 2010-11)

2014-15

Accreditation by NAAC ((for example)	ple AQAR 2010-11submitted to NAAC on 12-10-2011)
i. AQAR	(DD/MM/YYYY)4
ii. AQAR	(DD/MM/YYYY)
iii. AQAR	(DD/MM/YYYY)
iv. AQAR	(DD/MM/YYYY)
1.10 Institutional Status	
University	State 🗸 Central 🗌 Deemed 🗌 Private 🦳
Affiliated College	Yes 🗸 No
Constituent College	Yes No 🗸
Autonomous college of UGC	Yes No
Constituent College Autonomous college of UGC	Yes No 🗸 Yes No 🗸

1.9 Details of the previous year's AQAR submitted to NAAC after the latest Assessment and Accreditation by NAAC (*(for example AQAR 2010-11submitted to NAAC on 12-10-2011)*

Regulatory Agency a	pproved Institution	Yes No 🗸
(eg. AICTE, BCI, MC	CI, PCI, NCI)	
Type of Institution	Co-education	Men Women
	Urban	Rural 🗸 Tribal
Financial Status	Grant-in-aid	UGC 2(f) J UGC 12B J
	Grant-in-aid + Self Finan	ancing Totally Self-financing
1.11 Type of Faculty/Pr	ogramme	
Arts	Science Commer	rce Law PEI (Phys Edu)
TEI (Edu)	Engineering Hea	ealth Science Management
Others (Spec	cify)	
1.12 Name of the Affilia	ating University (for the C	Colleges) Kumaun University, Nainital

l

1.13 Special status conferred by Central/ State Government-- UGC/CSIR/DST/DBT/ICMR etc

Autonomy by State/Central Govt. / University	y _]	
University with Potential for Excellence	-	UGC-CPE	-
DST Star Scheme	-	UGC-CE	-
UGC-Special Assistance Programme	-	DST-FIST	-
UGC-Innovative PG programmes	-	Any other (<i>Specify</i>))
UGC-COP Programmes 2. IQAC Composition and Activity	-		
2. IQAC Composition and Activi			
2.1 No. of Teachers	3		
2.2 No. of Administrative/Technical staff	-		
2.3 No. of students	-		
2.4 No. of Management representatives	_		
2.5 No. of Alumni	-		
2. 6 No. of any other stakeholder and			
community representatives	-		
			
2.7 No. of Employers/ Industrialists	-		
2.8 No. of other External Experts	-		
2.9 Total No. of members	3		
2.10 No. of IQAC meetings held 01	(Annexure-01)]	
2.11 No. of meetings with various stakeholders:	No	Faculty	

Non-Teaching Staff Students Alumni Others
2.12 Has IQAC received any funding from UGC during the year? Yes No
If yes, mention the amount
2.13 Seminars and Conferences (only quality related)
(i) No. of Seminars/Conferences/ Workshops/Symposia organized by the IQAC
Total Nos. 0 International National State Institution Level
(ii) Themes
2.14 Significant Activities and contributions made by IQAC
-

2.15 Plan of Action by IQAC/Outcome

The plan of action chalked out by the IQAC in the beginning of the year towards quality enhancement and the outcome achieved by the end of the year *

Plan of Action	Achievements				
75% attendance is compulsory in	Maximum students participated in all				
BA/B.Sc. assignments and	activities in the college.				
Presentation for PG level.					
* Attach the Academic Calendar of the year as Annexure.					

2.15 Whether the AQAR was placed in statutory body Yes No 🗸
Management Syndicate Any other body
Provide the details of the action taken

Part – B

Criterion – I

I. Curricular Aspects

Level of the Programme	Number of existing Programmes	Number of programmes added during the year	Number of self-financing programmes	Number of value added / Career Oriented programmes
PhD				
PG	09	Nil	Nil	Nil
UG	14	Nil	Nil	Nil
PG Diploma				
Advanced Diploma				
Diploma				
Certificate		Nil	Nil	Nil
Others		Nil	Nil	Nil
Total	21		Nil	
Interdisciplinary				
Innovative				

1.2 (i) Flexibility of the Curriculum: CBCS/Core/Elective option / Open options (ii) Pattern of programmes:

Pattern	Number of programmes
Semester	09 (09 in PG)
Trimester	Nil
Annual	14

1.3 Feedback from stakeholders* (On all aspects)	Alumni	Parents	Employers		Students]
Mode of feedback :	Online	Manual	Co-operating	g schoo	ols (for PE	EI)	

*Please provide an analysis of the feedback in the Annexure

1.4 Whether there is any revision/update of regulation or syllabi, if yes, mention their salient aspects.

1.5 Any new Department/Centre introduced during the year. If yes, give details.

Criterion – II

2. Teaching, Learning and Evaluation

2.1 Total No. of permanent faculty

Total	Asst. Professors	Associate Professors	Professors	Others
06	05	01	0	-

2.2 No. of permanent faculty with Ph.D.

2.3 No. of Faculty Positions Recruited (R) and Vacant (V) during the year

Asst.		Associa	ite	Profes	sors	Others		Total	
Profes	sors	Profess	ors						
R	V	R	V	R	V	R	V	R	V
Nil	24	Nil	Nil	Nil	Nil	Nil	Nil	Nil	24

2.4 No. of Guest and Visiting faculty and Temporary faculty

-

13

2.5 Faculty participation in conferences and symposia:

No. of Faculty	International level	National level	State level
Attended			
Presented papers		01	
Resource Persons			

05

2.6 Innovative processes adopted by the institution in Teaching and Learning:

open group Discussion .

2.7 Total No. of actual teaching days during this academic year

>180

- 2.8 Examination/ Evaluation Reforms initiated by the Institution (for example: Open Book Examination, Bar Coding, Double Valuation, Photocopy, Online Multiple Choice Questions)
- 2.9 No. of faculty members involved in curriculum restructuring/revision/syllabus development as member of Board of Study/Faculty/Curriculum Development workshop

2.10 Average percentage of attendance of students

>75

2.11 Course/Programme wise Distribution of pass percentage: Session 2014-15

Title of the Programme	Total no. of students		D	ivision		
	appeared	Distinction %	I %	II %	III %	Pass %
BA I Year Hindi Language	256	-	4	44	12	97.65
BA I Year Hindi Literature	220	-	12	82.66	5.33	68.18
BA II Hindi Literature	202	-	5.33	68	26.66	74.20
BA III Year Hindi Literature	153	-	6.75	87.83	3.33	96.75
MA I Sem Hindi Literature	12	-	22.27	54.54	22.27	91.66
MA II Sem Hindi Literature	12	-	33.33	50	-	83.30
MA III Sem Hindi Literature	11	-	36.36	36.36	-	72.70
MA IV Sem Hindi Literature	12	-	16.66	75	-	91.66
BA I Year Geography	19	-	5.26	42.10	26.31	73.68
BA II Year Geography	02	-	-	100	-	100
BA III Year Geography	09	-	77.77	22.22	-	100
BA I Year Economics	60	-	16.66	45.83	20.83	83.32
BA II Year Economics	21	-	20.83	50.00	16.66	87.49
BA III year Economics	17	-	23.52	58.82	17.64	100
BA I Year Music	23	-	13.04	86.96	-	100
BA II Year Music	12	-	16.67	83.33	-	100
BA III year Music	05	-	-	100	-	100
BA I year Sociology	138	-	5.79	68.71	21.87	96.37
BA II Year Sociology	106	-	4.71	72.23	20.22	97.16
BA III Year Sociology	118	-	6.77	89.14	-	95.91
MAI Sem Sociology	3	-	100	-	-	100
BA I year Political Science	149	-	10.07	63.76	-	87.25
BA II Year Political Science	134	-	12.69	73.13	-	89.55
BA III Year Political Science	155	-	18.06	52.90	-	83.87
MAI Political Science	4	-	25	75	-	100
MAII Political Science	4	-	25	75	-	100
MAIII Political Science	5	-	20	80	-	100
MAIV Political Science	3	-	66.67	33.33	-	100
BA I Year English Language	66	-	13.63	37.87	28.78	80.30
BA I Year English Literature	71	-	21.12	53.52	16.90	91.54
BA II Year Engliash Literature	48	-	16.67	45.84	18.75	81.25
BA III Year English Literature	19	-	21.05	52.63	15.78	89.47
BA I year History	142	-	26.05	52.81	16.90	95.76
BA II Year History	152	-	25	42.76	26.31	93.07
BA III year History	149	-	45.63	43.62	10.75	100
MA I Sem History	04	-	50	50	-	100
MA III Sem History	09	-	55.55	44.45	-	100
BA I Year Sanskrit	122	3.27	32.78	28.68	38.52	91.04

BA II Year Sanskrit	65	-	30.76	23.07	46.15	83.33
BA III year Sanskrit	128	-	29.68	31.25	39.06	93.43
B.Sc. I Year Mathematics	27	-	-	14.81	14.81	29.62
B.Sc. II Year Mathematics	10	-	-	30	60	90
B.Sc. III Year Mathematics	10	-	20	60	20	100
B.Sc. I Year Physics	20	-	-	100	-	100
B.Sc. II Year Physics	20	-	20	60	-	80
B.Sc. III Year Physics	33	-	-	100	-	100
M.Sc. I Sem Physics	01	-	-	100	-	100
M.Sc. II Sem Physics	01	-	-	100	-	100
M.Sc. III Sem Physics	01	-	-	100	-	100
M.Sc. IV Sem Physics	01	-	-	100	-	100
B.Sc. I Year Chemistry	68	-	8	43	-	51
B.Sc. II Year Chemistry	22	-	4	68	-	72
B.Sc. III Year Chemistry	19	-	20	70	-	90
M.Sc. I Sem Chemistry	04	-	50	50	-	100
M.Sc. III Sem Chemistry	02	-	-	100	-	100
B.Sc. I Year Zoology	35	-	5.71	25.71	37.14	68.57
B.Sc. II Year Zoology	12	-	41.67	50	-	91.67
B.Sc. III Year Zoology	09	-	44.44	44.44	-	88.88
B.Sc. I Year Botany	35	-	11.40	74.20	-	85.70
B.Sc. II Year Botany	12	-	16.60	83.30	-	100
B.Sc. III Year Botany	09	-	22.20	77.71	-	100
M.Sc. I Sem Botany	05	-	-	100	-	100
M.Sc. II Sem Botany	05	-	-	80	-	80
M.Sc. III Sem Botany	01	-	100	-	-	100
M.Sc. IV Sem Botany	01	-	100	-	-	100

 $2.12 \ How \ does \ IQAC \ Contribute/Monitor/Evaluate \ the \ Teaching \ \& \ Learning \ processes:$

Faculty / Staff Development Programmes	Number of faculty benefitted
Refresher courses	Nil
UGC – Faculty Improvement Programme	Nil
HRD programmes	Nil
Orientation programmes	01
Faculty exchange programme	Nil
Staff training conducted by the university	Nil
Staff training conducted by other institutions	Nil
Summer / Winter schools, Workshops, etc.	Nil
Others	Nil

2.14 Details of Administrative and Technical staff

Category	Number of Permanent Employees	Number of Vacant Positions	Number of permanent positions filled during the Year	Number of positions filled temporarily
Administrative Staff	16	08	Nil	02
Technical Staff	02	08	Nil	Nil

Criterion – III

Nil

3. Research, Consultancy and Extension

3.1 Initiatives of the IQAC in Sensitizing/Promoting Research Climate in the institution

3.2	Details regarding major projects

	Completed	Ongoing	Sanctioned	Submitted
Number	Nil	Nil	Nil	Nil
Outlay in Rs. Lakhs	Nil	Nil	Nil	Nil

3.3 Details regarding minor projects

	Completed	Ongoing	Sanctioned	Submitted
Number	Nil	Nil	Nil	Nil
Outlay in Rs. Lakhs	Nil	Nil	Nil	Nil

3.4 Details on research publications (*Annexure-02*)

	International	National	Others
Peer Review Journals	17	Nil	Nil
Non-Peer Review Journals	Nil	Nil	Nil
e-Journals	Nil	Nil	Nil
Conference proceedings	Nil	Nil	Nil

3.5 Details on Impact factor of publications:

 Range
 Average
 h-index
 Nos. in SCOPUS

3.6 Research funds sanctioned and received from various funding agencies, industry and other organisations

Nature of the Project	Duration	Name of the	Total grant	Received
Nature of the Project	Year	funding Agency	sanctioned	
Major projects	Nil	Nil	Nil	Nil
Minor Projects	Nil	Nil	Nil	Nil
Interdisciplinary Projects	Nil	Nil	Nil	Nil

	Industry sponsored	Nil	Nil	Nil		Nil					
	Projects sponsored by the University/ College	Nil	Nil	Nil		Nil					
	Students research projects (other than compulsory by the University)	Nil	Nil	Nil		Nil					
	Any other(Specify)	Nil	Nil	Nil		Nil					
	Total	Nil	Nil	Nil		Nil					
3.8 No 3.9 Fo	o. of University Departments UGC-S DPE r colleges Autono INSPII	thout ISBN No receiving fund SAP Nil - omy - RE -	p. Nil	וס וס	ST-FIST 3T Schen 3T Star S	ne/funds _	Vil				
3.10 R	Revenue generated through c	onsultancy	Nil								
3.111	No. of conferences	Level	International	National	State	University	College				
org	ganized by the Institution	Number	Nil	Nil	Nil	Nil	Nil				
		Sponsoring agencies	Nil	Nil	Nil	Nil	Nil				
3.12 N	Io. of faculty served as expension	rts, chairpersor	ns or resource p	ersons	Nil						
3.13 N	lo. of collaborations	Internatio	nal _ Na	tional _		Any other	-				
3.14 N	lo. of linkages created during	g this year	-								
3.15 T	otal budget for research for	current year in	lakhs :								
Fro	om Funding agency	From 3	Management of	f University	y/College	_					
Tot	Total -										

3.16 No. of patents received this year

Type of Patent		Number
National	Applied	-
Inational	Granted	-
International	Applied	-
International	Granted	-
Commercialised	Applied	-
Commercianseu	Granted	-

Nil

3.17 No. of research awards/ recognitions received by faculty and research fellows Of the institute in the year

Total	International	National	State	University	Dist	College
Nil						

3.18 No. of faculty from the Institution who are Ph. D. Guides and students registered under them


Nil	

3.19 No. of Ph.D. awarded by faculty from the Institution


3.20 No. of Research scholars receiving the Fellowships (Newly enrolled + existing ones)

JRF	-	SRF	-	Project Fellows	-	Any other	-
				·		1	


3.21 No. of students Participated in NSS events:



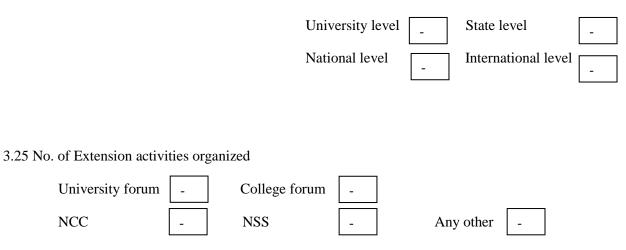
3.22 No. of students participated in NCC events:



3.23 No. of Awards won in NSS:



3.24 No. of Awards won in NCC:



3.26 Major Activities during the year in the sphere of extension activities and Institutional Social Responsibility

• NSS camp one day and seven days in local and rural area community.

Criterion – IV 4. Infrastructure and Learning Resources

4.1 Details of increase in infrastructure facilities:

Facilities	Existing	Newly created	Source of	Total
			Fund	
Campus area	13.5 Acre	-	-	13.5Acre
Class rooms	09	-	-	09
Laboratories	09	-	-	09
Seminar Halls	01	-	-	01
No. of important equipments purchased $(\geq 1-0 \text{ lakh})$ during the current year.	-	-	-	-
Value of the equipment purchased during the year (Rs. in Lakhs)	-	-	-	-
Others	-	-	-	-

4.2 Computerization of administration and library

Administrative office is computerized.

4.3 Library services:

	Exis	Existing		v added	Total	
	No.	Value	No.	Value	No.	Value
Text Books	33704	-	2098	-	35802	-
Reference Books	1774	-		-	1774	-
e-Books	-	-	-	-	-	-
Journals	-	-	-	-	-	-
e-Journals	-	-	-	-	-	-
Digital Database	-	-	-	-	-	-
CD & Video	-	-	-	-	-	-
Others (specify)	-	-	-	-	-	-

4.4 Technology up gradation (overall)

	Total Computers	Computer Labs	Internet	Browsing Centres	Computer Centres	Office	Depart- ments	Others
Existing	11	-	01	-	-	06	05	-
Added	-	-	-	-	-	-	-	-
Total	11	-	01	-	-	06	05	-

4.5 Computer, Internet access, training to teachers and students and any other programme for technology upgradation (Networking, e-Governance etc.)

nil

4.6 Amount spent on maintenance in lakhs :

i) ICT

ii) Campus Infrastructure and facilities

iii) Equipments

iv) Others

.44 lakh
.49 lakh
.74 lakh
-
-
1.67 lakh

Total:

Criterion – V 5. Student Support and Progression

5.1 Contribution of IQAC in enhancing awareness about Student Support Services

students are being made aware through NSS, sports, yoga, health education etc.

5.2 Efforts made by the institution for tracking the progression

Nil


5.3 (a) Total Number of students	UG	PG	Ph. D.	Others		
	1028	63	0	0		
(b) No. of students outside the state	e	Nil				
() No finte medie mel star la sta						
(c) No. of international students		Nil				
No %		No) %			
Men 404 37 Women		68	7 63			

Last Year						This Year					
General	SC	ST	OBC	Physically Challenged	Total	General	SC	ST	OBC	Physically Challenged	Total
761	401	07	213	0	1382	552	347	03	189	0	1091

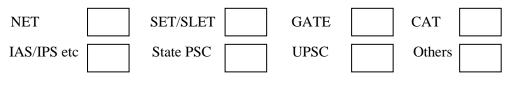
Demand ratio

Dropout %


5.4 Details of student support mechanism for coaching for competitive examinations (If any)



5.5 No. of students qualified in these examinations



5.6 Details of student counselling and career guidance



5.7 Details of campus placement

	On campus		Off Campus
Number of Organizations Visited	Number of Students Participated	Number of Students Placed	Number of Students Placed

5.8 Details of gender sensitization programmes

NSS units/volunteers organised women health and health	
education awareness programmes.	

5.9 Students Activities

5.9.1 No. of students participated in Sports, Games and other events

State/ University level	02 Natio	onal level	-	International level	-
No. of students participat	ed in cultural o	events			
State/ University level	_ Natio	onal level	-	International level	-

5.9.2 No. of medals /awards won by students in Sports, Games and other events

Sports : State/ University level	-	National level	-	International level	-	
Cultural: State/ University level	-	National level	-	International level	-	

5.10 Scholarships and Financial Support

	Number of students	Amount
Financial support from institution	Nil	Nil
Financial support from government	348	1111420/-
Financial support from other sources	Nil	Nil
Number of students who received International/ National recognitions	Nil	Nil

5.11 Student organised / initiatives

Fairs	: State/ University level	-	National level	-	International level	-	
Exhibitio	n: State/ University level	-	National level	-	International level	-	
5.12 No	o. of social initiatives under	rtaken by	the students	-			
5.13 Major grievances of students (if any) redressed:							

Criterion – VI

6. Governance, Leadership and Management

- 6.1 State the Vision and Mission of the institution
 - To improve education quality.
 - To Increase the equal opportunity for all.
 - To Increase Skill development.

6.2 Does the Institution has a management Information System

Nil

- 6.3 Quality improvement strategies adopted by the institution for each of the following:
 - 6.3.1 Curriculum Development



6.3.2 Teaching and Learning

Teaching and learning materials like ppt, models are utilized. apart from prescribe syllabus current issues are taught.

6.3.3 Examination and Evaluation

students are taught not only to face main examination , but are taught to face competition exams.

6.3.4 Research and Development

Dissertation for PG students.

6.3.5 Library, ICT and physical infrastructure / instrumentation

New books are purchased to improve the educational quality.

6.3.6 Human Resource Management

6.3.7 Faculty and Staff recruitment

Nil

Nil

6.3.8 Industry Interaction / Collaboration

Nil

6.3.9 Admission of Students

meritwise adn	nission for stude	ents.	
6.4 Welfare schemes for	Teaching Non teaching Students	✓	
6.5 Total corpus fund generated	-		
6.6 Whether annual financial audit	has been done	Yes	No

6.7 Whether Academic and Administrative Audit (AAA) has been done?

Audit Type	External		Inter	rnal
	Yes/No	Agency	Yes/No	Authority
Academic	No			
Administrative	No			

6.8 Does the University/ Autonomous College declares results within 30 days?

	For UG Programmes	Yes No	\checkmark
6.9 What efforts are	For PG Programmes made by the University/ Auto	Yes No vonomous College for Exa	
Nil			

6.10 What efforts are made by the University to promote autonomy in the affiliated/constituent colleges?

Nil

6.11 Activities and support from the Alumni Association

Nil

6.12 Activities and support from the Parent – Teacher Association

Suggestions & feedback for discipline and quality improvement.

6.13 Development programmes for support staff

6.14 Initiatives taken by the institution to make the campus eco-friendly

Tree plantation and campus cleanliness programmes are regularly conducted.

Criterion – VII

7. Innovations and Best Practices

7.1 Innovations introduced during this academic year which have created a positive impact on the functioning of the institution. Give details.

Nil

7.2 Provide the Action Taken Report (ATR) based on the plan of action decided upon at the beginning of the year

Nil

7.3 Give two Best Practices of the institution (please see the format in the NAAC Self-study Manuals)

 Use of teaching learning materials to create interest among students.

*Provide the details in annexure (annexure need to be numbered as i, ii,iii)

Yes

No

1

7.4 Contribution to environmental awareness / protection

Students participate in awareness programmes & plantation to make environment eco friendly.

7.5 Whether environmental audit was conducted?

7.6 Any other relevant information the institution wishes to add. (for example SWOT Analysis)

Strength:

- 1. Sufficient land and environment for higher education.
- 2. Adequate infrastructure.

Weakness:

1. lack of student centric facilities(canteen, gymnasium etc.)

8. Plans of institution for next year

- Merit wise admission procedure.
- 80% attendance compulsory for UG & PG.
- Seminar, Group discussion and presentation for UG and PG.

Name Dr. Jyoti Niwas Part Name _____

Signature of the Coordinator, IQAC

Signature of the Chairperson, IQAC

Annexure-01

Minutes of IQAC Meeting

Session 2014-15

Dated ----05/08/2015

Today on 05/08/2014, the first quarterly meeting of IQAC for the academic session 2014-15 was held under the chairmanship of the Principal of the college. Following members were present in the meeting-

1. Sri Sanjay Kumar

2. Dr J N Pant

3 Dr. Pramod Kothari

At the outset, members were told about the actions taken /work done during the last session.

- It was informed that teaching plans were prepared by the teachers of their respective subjects and on the basis of teaching plans, the syllabus was timely completed
- Admission were given on the basis of merit
- NSS unit carried out cleansing operation in college premise and also in market area. Water bodies like "naule and dhare" in nearby villages were also cleaned.
- Parking facility was made available for vehicles.
- Departments organized speech, poster competition and other activities Annual function was organized in which respected Narayan Ram MLA of the area provided students chairs and table worth Rs 1 lac.
- College teams in table tennis, badminton, volley ball, cricket and hand ball participated at university level intercollegiate tournaments organized by the University.

• University level intercollegiate sport event of Hand Ball was successfully organized by the college.

MINUTES----

1. Admission should be transparent and on the basis merit.

2. College should go for biometric attendance of faculty and staff.

3. Students should be motivated to contribute to various social causes like blood donation drives, gender equality sensitization etc.

4. Faculty should be encouraged to go for orientation/refresher programme

5. Faculty should me motivated to publish research papers

6. At least at post graduation level, assignments should be given to students and evaluated.

7. Efforts should be made to organize at least one intercollegiate level sport event of the University in the college. College teams, wherever possible, should be sent to participate at University level events.

8. AISHE data should be updated and timely uploaded.

At the end Dr. J. N. pant moved a vote of thanks.

Annexure-02

Research papers-

- 1. Lokesh K. Joshi, Mahesh C. joshi, **prakash C Mathpal**," Coincidencee and Fixed point Theorems for multivalued mappings in symemetric spaces" Far East journal of mathematical Science (FJMS), 97(4), 397-406,2015.
- 2. **Prakash C Mathpal**, D Bisht, Lokesh K. Joshi," Identification of Parameters Affecting Crap Production using fuzzy Logic".
- 3. **P. Kothari**, R. P. Dubedi, Y.K. Sharma *"Quality Education through Distance Learning"*, Proceedings of National Conference organized by S.B. S. Govt. P. G. College, Rudrapur, U. S. Nagar, Feb. 22-23, (2014).
- 4. **P. Kothari**, R. K. Nariyal, "Spectroscopic parameters of Nd⁺³ ion in Sodium lead barium Aluminium Phosphate Glass" Chem. Sci. Trans., **3**(3), 1039- 1042, (2014). <u>DOI:</u> <u>http://dx.doi.org/10.7598/cst2014.845</u>
- 5. **P. Kothari**, R. K. Nariyal, *"Fluorescence Studies of Nd⁺³ ions in Phosphate Glass"* Chem Sci Trans., **3**(4) , 1415-1417, (2014). DOI: http://dx.doi.org /10.7598/cst2014.855
- P. Kothari, "Dielectric and Electrical properties of Phosphate glass", Materials science, 11 (9), 298-301, (2014).
- 7. Pawan Kumar Pal, A. K. Suthar, **P. Kothari**, "Design and use of Nanostructured singlesite Heterogeneous Catalysts", Journal of Advances in Science and Technology, Vol. VII(XIII), May, (2014).
- P. Kothari, R. K. Nariyal, B. Bisht, "Synthesis and FTIR Studies of Er⁺³ Doped Sol–Gel Derived Silica Glass", International Journal of latest technology in Engineering, Management & Applied Science, vol. 3, (X), 10-11, (2014).
- 9. Pawan Kumar Pal, A. K. Suthar, **P. Kothari**, "Synthesis and Characterization of *Nanostructured single-site Heterogeneous Catalysts*", Journal of Advances in Science and Technology, Vol. VII(XIV), Aug, (2014).
- R. K. Nariyal, P. Kothari, B. Bisht, "Judd-Ofelt Analysis of Nd⁺³ Doped Sol–Gel Derived Silica Glass, International Journal of latest technology in Engineering, Management & Applied Science, vol. 3, (X),37-39, (2014).
- P. Kothari, R. K. Nariyal, B. Bisht, "Absorption Spectral Studies of Er⁺³ lons in Sol–Gel Derived Silica Glass", International Journal of Research and Scientific Innovation vol. 1, (VI), 13-15, (2014).
- 12. R. K. Nariyal, **P. Kothari**, B. Bisht, "Optical Absorption Study of Nd⁺³ Ion in Silica Glass", International Journal of Research and Scientific Innovation vol. **1**, (VI), 25-27, (2014).
- 13. **P. Kothari**, R. K. Nariyal, "Laser Parameters of Nd⁺³ and Er⁺³ doped Silica Glasses Prepared by Sol-Gel Technique", Know Res., vol. I, (I), 50-53, (2014). <u>DOI: http://dx.doi.org</u> /<u>10.7598/kor2014.115</u>
- 14. **P. Kothari,** P.Durgapal, "Flavanol from flower's of Nymphaea Stellata Willd", Natural Products, **10**, 7, 237-238, (2014).
- 15. **P. Kothari**, "Spectral studies of Er⁺³ ions in sodium-lead-barium- aluminium phosphate (SLBAP) Glass", Know Res., **A2**, 15-18, (2015). <u>DOI:10.7598/kor2015.121</u>
- P. Kothari, "Laser Parameters of Er⁺³ doped Phosphate Glass", Materials science, 12 (9), 317-319, (2015).
- 17. **P. Kothari,** "Spectroscopic *Parameters to the Characterization of rare earth doped Glasses",* Materials science, **12** (10), 358-363, (2015).